The art of mabisi production: a traditional fermented milk.

Authors:

Himoonga Bernard Moonga^{1,2}, Sijmen E. Schoustra^{1,2}, Anita R. Linnemann¹, Elias Kuntashula², John Shindano² and Eddy J. Smid¹

Affiliation:

- 1. Wageningen University, Laboratories of Food Microbiology, Food Quality Design & Genetics, Wageningen Campus, P.O. Box 17, 6700 AA Wageningen, The Netherlands
- 2. University of Zambia, School of Agricultural Sciences, Departments of Food Science & Nutrition and Agricultural Economics & Extension, P.O. Box 32379, Lusaka, Zambia

Corresponding author:

E.J. Smid, Laboratory of Food Microbiology, Wageningen University & Research, Wageningen Campus, P.O. Box 17, 6700 AA Wageningen, The Netherlands.

eddy.smid@wur.nl

Abstract

Food fermentation is an important process for the production of a variety of foods rich in nutrients, flavour and with extended shelf-life. Fermented dairy products can also be rich in beneficial microbes and one such product with potential is mabisi. Mabisi is a traditional fermented milk product from Zambia made through spontaneous fermentation of raw milk at ambient temperature using a calabash (gourd), clay pot, plastic or metal container. The fermentation takes about 48 hours after which the product is stirred and ready for consumption. The aim of this study was to determine the types of production methods of mabisi and identify the critical production process parameters. A survey was conducted using interviews and observations to determine the existing production practices/technologies and to capture indigenous knowledge on mabisi production in nine provinces of Zambia. We found seven different production methods which we coined; tonga, thick-tonga, illa, barotse, backslopping, cooked and creamy types. Interestingly, the tonga-type mabisi was produced throughout the country by different ethnic groups. The main process parameters were found to be fermentation time and temperature, type of containers, presence/absence of backslopping, agitation, heating and cooling, removal of whey and addition of raw milk. And further found that mabisi is a versatile product consumed with a wide variety of foods. This basic information is crucial for production process optimisation and microbial communities dynamics studies.

Keywords: Mabisi, fermented milk, production process, calabash, tonga, backslopping, fermentation, traditional knowledge, indigenous and artisanal product, local culture

1. Introduction

Most fermented food products found on the market originate from traditional recipes that have evolved and have been optimised over the years. A good example is cheese of which the production can be traced back to 5,500 BC in present day Poland, where filtering clay pots were found with remnants of milk fat, (Bogucki, 1984; Salque et al., 2013). The production of fermented milk products has from that time evolved in different regions and countries in Europe leading to various specific types of cheeses for example Parmesan cheese from Parma in Italy, Swiss cheese from Switzerland, Gouda from The Netherlands, Brie from France and Cheddar from the UK.

Sub-Sahara Africa is not renowned for cheese production and does not have famous indigenous fermented milk products such as yoghurt or kefir. However, there are definitely traditional popular fermented milk products in most countries, which are still produced using traditional methods at household level and for which production processes have not or scarcely been documented. An example is mabisi, a traditional fermented milk product from Zambia, which according to (Schoustra, Kasase, Toarta, Kassen, & Poulain, 2013) is made by spontaneous fermentation of raw milk at room temperature for 48 hours in a calabash (gourd) then stirred/sieved before consumption.

Zambia is a vast country with 10 provinces and 73 tribes (ethnic groups). It has a total cattle population of 4,984,909 out of which 70% are under traditional (small-scale) production system while 30% are under a commercial (large-scale) production system ((MFL), 2018). The total estimated annual milk production is 1,179,000,000 litres ((MFL), 2018) but less than 50% is processed by dairy companies, (Mumba C, 2013; Musika, 2017). The rest is sold through informal channels either as fresh raw milk or as mabisi which is also referred to as 'sour milk' and of which the total annual production is also unknown. The low commercial milk processing levels are mainly because most dairy companies are situated in urban areas (large cities). In contrast, the highest cattle and milk production is in the rural areas, where the road infrastructure is poor and access to cold storage facilities is limited due to erratic or inadequate power supply. Mabisi production is one way of preserving milk in these areas. Moreover, it is a popular product because of its taste and other organoleptic properties, and is mainly consumed as a beverage or with the staple maize meal thick porridge.

Other studies on traditional fermented milk in Africa have revealed products such as *amasi* in Zimbabwe and in the Republic of South Africa (RSA) (Beukes, Bester, & Mostert, 2001), *Omashikwa* in Namibia (Bille, Buys, & Taylor, 2007; Misihairabgwi & Cheikhyoussef, 2017), *Mursik* in Kenya (Nduko, Matofari, Okoth Nandi, & Barasa Sichangi, 2017), *Kivuguto* in Rwanda(Karenzi, Mashaku, Nshimiyimana, Munyanganizi, & Thonart, 2013), *Nunu* in Ghana (Owusu-Kwarteng, Owusu-Kwarteng, Glover, & Tano-Debrah, 2010) and *Aewsso* in Ethiopia (Gebreselassie, Abrahamsen, Beyene, & Narvhus, 2012). Most of the these studies were conducted in specific regions or parts of those countries where the products are mostly produced and consumed. These studies highlight that for most traditional product many variations of processing exist and this processing relies on traditional knowledge, for which in some cases modern standardized procedures have been developed.

Mabisi is traditionally produced in the western, central and southern parts of Zambia, where a larger proportion of cattle raised under the traditional production system are located. However, with internal migration and promotion of dairy production by the Government and non-governmental organisations (NGOs) in other regions, the likelihood that mabisi production has spread to those regions has not been ascertained. The drivers of internal migration have largely been the search for fertile agricultural land in areas with high rainfall (towards the northern regions) as well as employment which lead to mixing of different ethnic groups and exchange of cultural practices. A previous study by Schoustra et al. (2013) reported that only one production method of mabisi making was practiced in 6 sites located in southern (3 sites), central (2 sites) and central-north (1 site) parts of the country. The study excluded one traditional mabisi production region which is the western part and also a non-traditional mabisi production region, the eastern part of the country. Overall, there is currently limited documentation of the different traditional technologies that are used for producing mabisi.

Therefore, this study aimed at determining and documenting the different mabisi production practices and technologies throughout the country and to analyse how they are influenced by region and ethnicity. The study further elucidates the key processing steps and parameters that are critical to product quality and safety, evaluates the hygiene practices as well as uses of the final product. We envisaged that this comprehensive approach of gathering indigenous knowledge on traditional fermentation practices of milk

when added to other regional contributions from the different parts of Africa will give an overall picture of these products for potential improvement and up-scaling of production to the levels of other renowned fermented milk products in the world.

2. Material and Methods

2.1 Study area and sampling

A cross-sectional study was conducted country-wide covering 9 out of 10 provinces of Zambia. Since mabisi is mostly produced in Southern, Western and Central provinces, more districts were sampled in those provinces as shown in table 1. Out of the rest of the other provinces, Eastern province had more districts sampled despite not being a renowned region for producing mabisi but because of its high cattle population. Lusaka and Copperbelt province are more cosmopolitan and urban with the former being the capital city and the latter being a mining region. The selection of the districts was based on information on dairy production activities and cattle population provided by the Ministry of Fisheries and Livestock (MFL) officials as shown in table 1. Luapula province was excluded due to low cattle population (21,564) compared to rest ((MFL), 2018; Musika, 2017).

Table 1: Study sites, cattle population and dairy cooperatives per province.

Province Cattle No. of dairy cooperatives interviewed			Districts sampled		
Western	890,288	2	Kaoma, Mongu, Kalabo, Senanga, Sioma, Sesheke		
Southern	2,105,890	6	Choma, Sinazongwe, Namwala, Kalomo, Zimba, Monze		
Eastern	844,839	1	Lundazi, Chipata, Sinda		
Central	576,169	2	Chibombo, Mkushi, (Mumbwa, Itezi-tezi)		
Copperbelt	69,616	2	Luanshya, Chingola		
North-western	93,508	1	Solwezi, Kabompo, Zambezi		
Muchinga	175,801	2	Mpika, Isoka		
Northern	79,044	1	Mbala		
Lusaka	128,190	1	(Chongwe)		

Source for cattle population: Ministry of Fisheries & Livestock (MFL), 2017

2.2 Data collection

The data were collected using structured questionnaires (Annex 1) which were administered in one-onone interviews by the researchers in English and/or local languages that the respondents were most familiar with. At least 30 questionnaires were administered per district and they had several sections which included socio-demographic information, mabisi production methods, processing parameters and hygiene practices. Districts with fewer respondents were combined with proximal districts within the same province. The respondents were selected randomly from a list of livestock farmers in each veterinary camp (VC) within the district that was selected based on recommendations given by the Ministry of Fisheries and Livestock personnel. Districts are divided into VCs for administration purposes. Focus group discussions (FGDs) were conducted with farmer groups of 8-12 people and 1-2 FGDs per district were carried out depending on the number of respondents available. Semi-structured interviews with key informants who included chairpersons of dairy cooperatives, managers of milk collection centres (MCCs) and local Headmen or Chiefs as well as Ministry of Fisheries and Livestock officers at provincial and district level were also carried out using a set of questions (Annex 2) on the detailed production process of mabisi, product safety and uses. Data were also collected by observation of production practices and equipment used. In all cases, consent for the interviews was formally requested and granted. We obtained ethical clearance from ethical review committees both at the University of Zambia and Wageningen University.

2.3 Data analysis

^{*}For districts in brackets, only focus group discussions were conducted.

The data from the questionnaires were entered in a datasheet in IBM SSPS statistics Version 22 software. Then, the data were analysed using both IBM SSPS statistics 22 and Microsoft excel software for descriptive statistics of mean, percentage as well as correspondence analysis (CA).

3. Results

The main objective of this study was to determine the traditional production practices of mabisi used by local households (HH) and dairy cooperatives. Out of the 537 respondents, 76% were male and 24% were female mainly because mabisi is largely produced by the households that own cattle (93%) which mostly belong to the men. A higher proportion of these HH were headed by men (88%) and the highest HH size was between 6-10 (43%). Most respondents were married (83%) with the dominant (24%) age group being between 40-49 years as shown in table 2. From our interviews we could distinguish seven distinct methods of mabisi processing, each yielding a distinct mabisi type. We elaborate on each of the seven types in the sections below. An overview of all production methods is in Figure 3.

Table 2: Demographic information of the respondents

Parameter Gender Marital			status			Households with Cattle		Household head		
Descriptor	Male	Female	Single	Married	Divorced	Widow(er)	Yes	No	Male	Female
%	76	24	9	83	2	6	93	7	88	12
Parameter Household size		Age (ye	Age (years)							
Descriptor	0-6	6-10	>10	<18	18-29	30-39	40-49	50-59	>60	
%	33	43	24	1	13	21	24	20	21	

3.1 Mabisi production methods

Tonga & thick tonga type

The production of mabisi begins with milking, the raw milk is milked by hand into a bucket which is either made of plastic or metal (process I and II in figure 3). Traditionally, gourds (calabash) with large openings and earthen pots were used for this purpose, (Feresu & Muzondo, 1989). The raw milk is then sieved mostly using a plastic tea strainer (64%), stainless steel strainer (21%) or a cloth (7%). The plastic tea strainer is the most popular because it is cheap and readily available in most local markets. The raw milk is then poured into a plastic bucket (21%) or plastic container with a smaller opening (56%), metal can or pot (12%), calabash (gourds)(6%), or an earthen pot (nongo)(2%) covered with a lid and placed in a cool place in the house in most cases (91%) as shown in figure 1. To speed up the fermentation, the container can be put in direct sunlight (3%) during the day or placed in the kitchen (2%) especially in the colder months of June and July when ambient temperatures (10-22°C) are lower. Sometimes, the milk is incubated outside the house in the shade but the FGDs revealed that a cold waterbath may be used during the hot months of September – November (20-30°C).









d

Figure 1: Types of fermentation containers used; a. calabash, b. plastic bucket & 2.5 litre containers , c. metal container and d. earthen pot.

The container is left to ferment spontaneously for mostly 1-3 days (86%) but it can actually go up to 7 days depending on the type of mabisi production method. The most common fermentation time was 1 day (30%) followed by 2 days (26%) and 3 days (20%). But this variation in fermentation time was also linked to the prevailing ambient temperatures which are influenced by seasons. For instance, during the cold season (June to July) the fermentation took longer as noted by 93% of the respondents by an additional 1-2 days. The endpoint of fermentation was mainly noted by the product becoming thick (55%), tasting sour (10%), formation of whey fraction (13%) and lumpiness (9%) but other observations included the expansion of container (plastic), formation of gas (bubbles), product turning yellowish on top or simply counting the number of days of fermentation. The frequencies of the key processing parameters mentioned above are summarized in figure 2.

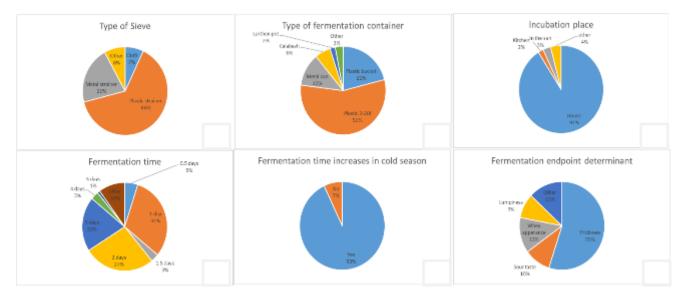


Figure 2: Key production process parameters are shown in proportion of the respondents responses for each of the following: a. type of sieve used, b. type of fermentation container, c. incubation place during fermentation, d. period of fermentation (time), e. increase in fermentation time (period) during the cold season, and f. the determinants of the end fermentation.

At the end of fermentation, the product is stirred to make it homogeneous and considered ready for consumption thereafter. This process describes the typical production of "tonga type" mabisi which is illustrated in a flow diagram in figure 3 (process I). However, there is a variation to this method in the case of high whey content in the final product which is usually undesirable. In that case, after fermentation a portion of the whey is drained off before stirring so that a good thickness and homogeneity is retained in the product. The resulting product is referred to as "thick tonga type" of which the production process is illustrated in figure 3 (process II). It should be stated that until now, the different types of mabisi were all known as "mabisi" or "sour milk" and it became necessary in this study to differentiate the types by coining new names as can be found in this and the following sections. The term tonga type has been derived from the name of the tribe that mostly associated with this method.

The whey fraction has several uses which include: (i) cooking porridge with maize meal, (ii) making "instant mabisi" by adding it to fresh raw milk which coagulates immediately due to its low pH and then giving it to children as a drink and finally (iii) feeding it to dogs and pigs. However, in areas with high milk production during the rainy season from December to April such as Southern and Western provinces, the whey is simply discarded.

Creamy thick type

The production process to make creamy-thick-type of mabisi is illustrated in figure 3 (process VI). Its production follows the typical tonga-type mabisi production process from raw milk up until the end of fermentation but has a slightly longer fermentation period of usually 2-3 days. Then the cream is

removed from the top layer of the product using a spoon and transferred to a separate container such as a cup which is stored in a refrigerator or a cool place. Thereafter, the whey is drained off and the mabisi is allowed to ferment for an additional day after which the cream is added back and mixed with the rest of the product. The final product is creamy and thick, hence the name of the product.

Cooked type

This type of mabisi is produced the same way as the typical tonga type except that there is a cooking step after sieving. The milk is heated in a pot until the foam appears on top and boiling begins, then it is removed from the fire or stove and allowed to cool slowly. Thereafter, it is put in the container for fermentation and left for 2-3 days. Finally, it is stirred and ready for consumption as shown in figure 3 (process VII).

Backslopping type

The production process for this type of mabisi is shown in figure 3 (process III). This follows the steps in the typical tonga type production process up to stirring without any removal of whey. A proportion of the product is removed for consumption but a certain amount is left in the fermentation container as starter culture for the next batch. Since milking is done either once or twice a day, the mabisi for consumption is usually all removed at once in the morning from the fermentation vessel leaving some for the next fermentation. Then fresh raw milk is added and allowed to ferment for half to one day. In some cases, by evening the product is ready and can be consumed for dinner and/or breakfast the following morning. The amount removed for consumption depends on the family size and can vary from half of the container to nearly emptying it (approximately 90-95%). At no time during the production, is whey removed and the mixing tends to be quite vigorous making the product less viscous. There is also a special stirrer called mpeso, which is basically a stick with three branches at one end and the stirring is done by putting it between the hands then rotating it back and forth so that the branched part breaks the lumps in the product. Traditionally, the cycles of backslopping mabisi production can go on for several months especially when milk production is high during the rainy season because the container is always filled to the top. When milk production is low and the container does not get filled leaving a big gap at the top which may result in an unpleasant smell after approximately 10 days due to proteolytic breakdown of the product on the walls of the container. Once this happens, the container is emptied and subsequently, washed after which the production process can start all over again.

Illa type

This type of mabisi is similar to the backslopping type but it has a churning or agitation process which produces butter granules as illustrated in figure 3 (process IV). The process starts the same way as the tonga type, once the raw milk becomes sour after a day, the calabash is shaken back and forth either on a mat on the ground or on the laps of the producer. This task was traditionally done by the elderly men, usually a grandfather or the head of the HH. The calabash is shaken for 5-20 minutes each time for several times in a day. If the shaking starts in the morning the product can be ready at noon and should have been shaken at least 3-5 times. This shaking leads to the formation of butter granules which float on top of the mabisi and are removed with a wooden spoon then placed in a small pot or cup. The mabisi is poured out of the calabash but some of it is left as starter culture for the next batch. The raw milk is then added to the calabash which it given a gentle stir and left to ferment for a few hours. Shaking starts again in the late afternoon, into the evening and the following morning. Around mid-morning, the butter and mabisi are removed and raw milk is added again then the process continues. This process is continuous for up to a year or longer. This method of production was given the name 'Illa type' because its production was dominated by the Illa speaking people.

The butter is washed with water and stored in a small pot or cup in a cool area of the house. It is mostly used for cooking porridge, vegetables, fish and meat but it can also be used as lotion after a short heating and cooling process. Traditionally, the lotion was used by everyone in the HH but nowadays, it is only used for babies with sensitive skins.

Barotse type

This type of mabisi is mainly produced in the Western province of Zambia (formerly, known as 'Barotseland' and hence the name of the product, 'barotse type') and illustrated in figure 3 (process V).

It is made in a calabash or plastic container with a small opening on top. The raw milk is placed in a calabash after sieving and left to ferment for 2-3 days until there is clear whey separation. The calabash has a draining hole at the bottom with a plug which is removed to drain the whey and subsequently, plugged back. Once all the whey has been drained, fresh raw milk is added to the calabash without stirring and the lid is closed. The product is left to ferment for a day, after which the draining plug is removed to drain off the newly formed whey. The drain plug is plugged back and fresh raw milk is added again and allowed to ferment for another day. The whey is drained for a third time and fresh raw milk is added again and fermented for another day. Usually at the fourth time of whey draining, there tends to be little or no whey to drain which signifies the end of the process. The resulting product is shaken vigorously and poured out into a bucket or pot. This product is usually very acidic and very thick like a cottage cheese and is called "mafi". The end point of production differs from producer to producer with some draining the whey only twice whereas others drain several times until there is no more whey being produced which can be up to 4-5 times. This also leads to a slight variation in the thickness of the product. The product is generally called "mabisi yatemile" which means sour milk when it is not as thick as "mafi". If the product is too thick or too sour, fresh raw milk is added to it and mixed and then it can be consumed. When using a plastic container for fermentation, there is no drain plug at the bottom of the container. So the draining is done by making a small hole through the curd using a thin long stick but usually a fresh grass straw is used and the container is tilted to allow the whey to drain out through the opening in the curd at the top of the container. These containers have a 2.5, 5 and 20 litre capacity. Whey that is removed from the barotse-type mabisi is usually feed to the dogs or simply discarded. During the periods of low milk production, the milk will be added to a container daily and allowed to ferment simultaneously until it is full and that is when the whey is drained and the process continues as described above.

Other practices of coagulating milk

Also other practices were found in Zambia that involve milk coagulation without a fermentation step and strictly speaking cannot be called mabisi. These include adding lemon juice to fresh raw milk which causes the milk to coagulate due to the lowering of the pH of milk to less than 4.6 as a result of the citric acid in the lemon juice. This practice was not only common among herd's men and boys who coagulated the milk in the bush as a quick meal/snack while looking after the cattle but also in areas where mabisi production was not so popular such as parts of Eastern province. Raw milk is also coagulated by addition of local fruits such as baobab fruit pulp powder to make a product called chivalavati (a product similar to Mutandabota of Zimbabwe (Mpofu, Linnemann, Nout, Zwietering, & Smid, 2014)), fruit pulp from tamarind (busiika) and nkula(nchenje), the bark of the mukololo tree as well as juice extracted from the roots of a tree called 'kabodo'. These practices were common in Southern province.

3.2 Distribution of the mabisi production methods throughout Zambia

The overall proportions of the most frequently used production methods among the respondents are shown in figure 4 with the tonga type being the most popular followed by barotse type, then backslopping type and the rest accounting for less than 5% each. The tonga type was produced in all provinces of the country by all the different tribes interviewed but the barotse type was mostly popular in Western province, parts of Southern province and Muchinga province particularly in Isoka district by the Namwanga and Mambwe people. In Western province, this was practiced in all the districts visited among the Lozi and Nkoya people. Backslopping was widely practiced in Southern, Western and Central provinces. The illa type was mainly practiced in Southern and Central provinces mostly among the Illa and Tonga people of Namwala, Choma, Monze and Itezi-tezi districts. The creamy type was practised on the Copperbelt province (Luanshya district) by different tribes. And lastly, cooked type was practiced in Central (Mkushi district) and Southern (Monze, Zimba and Sinazongwe districts) provinces by Lala and Tonga people, respectively.

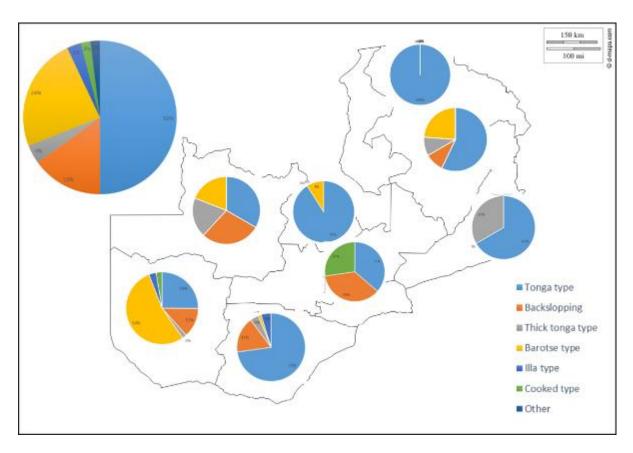


Figure 4: Regional distribution of different mabisi production methods i.e. the pie chart outside the map shows the overall proportion of the production methods for the country whereas each of the ones inside map shows the regional distribution.

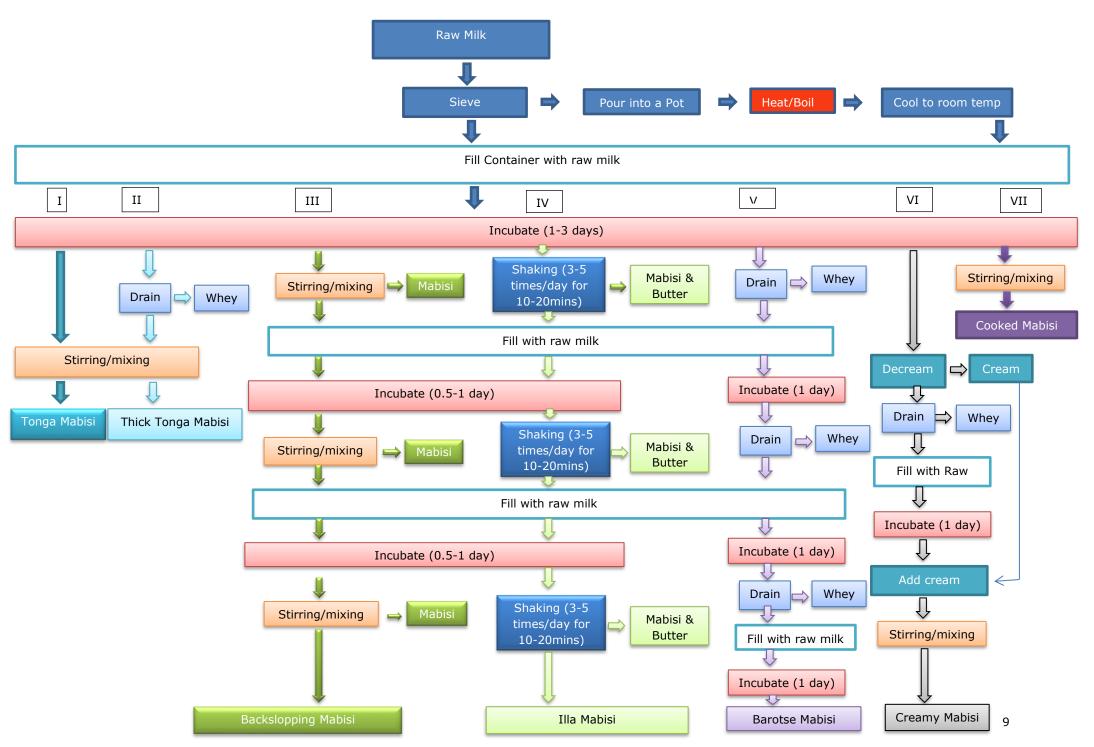


Figure 3: Flow diagram shows 7 mabisi production methods with each method denoted by a roman numeral from I-VII, which are as follows: I-Tonga, II Thick tonga, III-Backslopping, IV-Illa, V-Barotse, VI-Creamy and VII- Cooked.

3.3 Distribution of tribes (ethnic groups) that produced mabisi

There are a total of 73 tribes in Zambia but the respondents (n=532) from this survey were only drawn from 22 tribes as depicted in figure 5. The most predominant tribe that was involved in mabisi production were Tongas followed by Lozis and these are mostly found in the Southern and Western provinces of Zambia, respectively. The Tongas were found in all the provinces but the Lozis were mainly found in Western province. The former were found all over the country due to migration in search of grazing land as well as better agricultural land for crop production in high rainfall regions. The tribes that have a tradition of making mabisi are generally cattle keepers and these include: Tonga, Lozi, Illa, Lenje, Nkoya, Namwanga and Mambwe and mainly originate from Southern, Western, Central and Muchinga provinces. However, despite some tribes from Eastern province also raring cattle, only some Tumbuka and Ngoni people were associated with mabisi production traditionally. Copperbelt province had the most diversity in tribes because it is a mining area which attracts peoples from different regions.

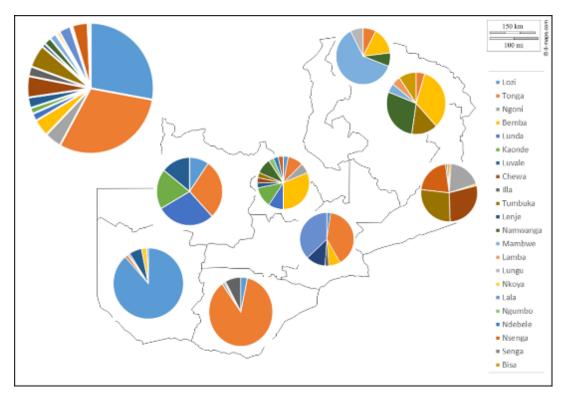


Figure 5: Distribution of proportion of mabisi producing respondents' tribes (ethnic groups), with the overall proportion shown in the pie chart outside the map and regional distribution are shown inside in the map.

3.4 Relationship between production practices and ethnic groups

The association between production practices and ethnic groups was analysed using correspondence analysis (CA) which shows that about 9 tribes clustering around tonga type mabisi in figure 6. Tonga type is different from the barotse type as they are on opposite ends of the first dimension but tonga type with whey removed (thick tonga type) is closer to backslopping, illa and cooked types. The barotse type is strongly associated with Lozi, Luvale and Lunda tribes while the cooked type is associated with the Lala tribe of central province. The tonga type is associated with the Tonga, Bemba, Mambwe, Kaonde, Ngoni and Nkoya tribes. Illa type is associated with the Illa tribe. The second dimension shows that illa type is different from the rest and Ndebele tribe is also more separated from the rest.

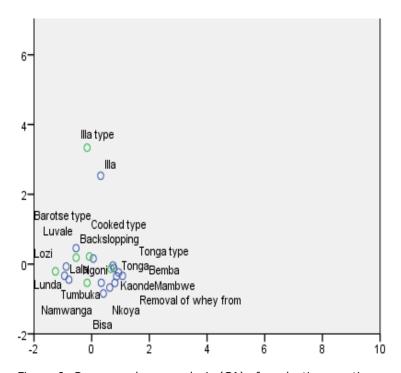


Figure 6: Correspondence analysis (CA) of production practices and tribes (ethnic groups). The figure shows the tribes that practice a certain production method are grouped around it. The production methods in this figure are; tonga, thick tonga (Removal of whey), cooked, illa and barotse types whereas the tribes are listed in figure 5.

3.5 Relationship between production practices and geographic location

The association between the production practices and geographic location was also examined using CA and it shows that tonga type and barotse type are different and with the highest degree of differentiation on the first dimension. Tonga type is closely associated with whey removed (thick tonga type), backslopping and illa type as well as several provinces namely: Southern, Copperbelt, Northern, Muchanga and Eastern provinces. Barotse type was associated with Western provinces. On the second dimension, the cooked type was furthest away from the rest and so was Central province from the other provinces but the two were closely associated.

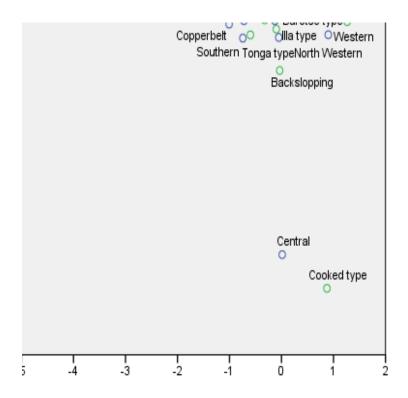


Figure 7: Correspondence analysis of production practices and geographic location. The figure shows provinces grouped around the production methods mostly practiced in their regions.

3.6 Relationship between production practices and fermentation time

Fermentation time is an important process parameter in mabisi production and its association with production practices was analysed with CA. The results of CA show that barotse and tonga types are furthest from each other on the first dimension with the former closely associated with fermentation times of 4 and 5 days whereas the latter is associated with 1 and 1.5 days (Figure 8). Cooked type is associated with 3 days fermentation time. This can be explained by the fact that this production-type involves a boiling process which kills the initial microflora and therefore the fermentation takes longer incubation times. Dimension 2 shows that illa type is less associated with the rest of the other production practices but is closely associated with the fermentation time of half a day.

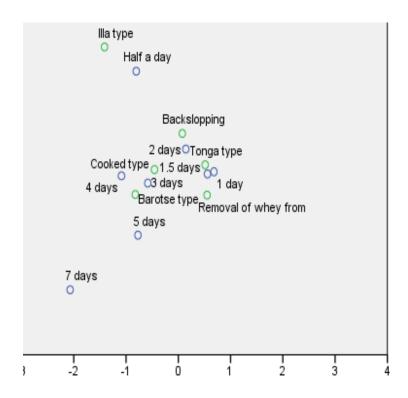


Figure 8: Correspondence analysis (CA) of production practices and fermentation time. The figure shows the fermentation time (in days) linkage with mabisi production methods.

3.7 Relationship between production practices and type of fermentation container

The type of fermentation container is another process parameter and the association with production practices was also analysed with CA as shown in figure 9. We found that tonga type mabisi is associated with plastic bucket and earthen pot while the plastic container with a small opening at the top is associated with the barotse, cooked and backslopping types. The illa type is closely associated with the calabash. The metal container is furthest apart from the rest but only closest to the whey removal (thick tonga type) as shown on dimension 2.

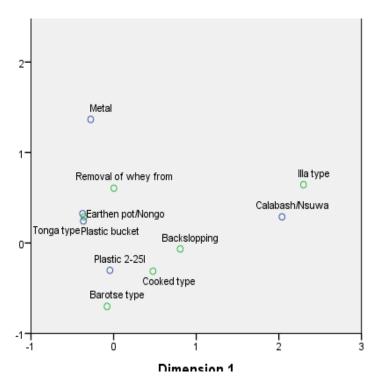


Figure 9: Correspondence analysis of production practices and fermentation container. The figure shows the type of fermentation container linked to a particular mabisi production method.

3.8 Hygiene practices

Mabisi is made using different types of containers which include: calabash, plastic buckets, metal cans/pots and earthen pots. Since these containers are made from different types of material, the cleaning method will have different effects on each container. Ninety four percent (94%) of the respondents reported that they washed their containers at the end of mabisi production depending on the type of production method used. Out of these, the highest proportion of up to 48% washed their containers with water only, out of which 26% used hot water, 16% used warm water and 6% used cold water as shown in figure 10. The total proportion of the producers that used detergent to wash their container was 39% with 17% of them using hot water, 15% using warm water and 7% using cold water. From the remainder, 3% used water with sand, 1% used water with ash, 2% used water with maize meal to wash their containers. These different ways of cleaning the fermentation container are likely to have different effects on the surface of the container which might lead to the formation of biofilms in some cases, (Fernández Ramírez et al., 2018). With the fermentation mostly done in the same container and with over half of the producers only washing their containers with water, there is a high likelihood of biofilm formation in most of these containers which eventually play a part in subsequent fermentations as well as quality and safety of the final product. The main reason for some of the respondents not to use detergent to wash their containers was because of residual odours of the detergent in the product which was regarded as extremely undesirable.

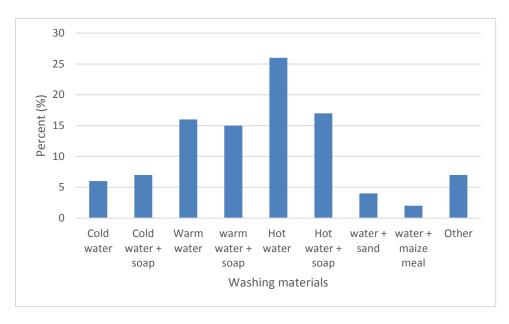


Figure 10: Washing practices of fermentation containers and proportion which these are used.

3.9 Uses

Mabisi is mostly consumed directly by drinking or mixed with a thick or light maize porridge. The thick maize porridge locally called 'nshima' is a staple food and can also be made from other cereal crops as well such as sorghum and millet or in some cases a blend of maize and cassava meal. This thick porridge is eaten with mabisi for breakfast and lunch or as a dessert after lunch or dinner. The light porridge with mabisi is mostly eaten for breakfast especially by the children. Mabisi can also be eaten with boiled grains of sorghum, millet, whole grain maize (magwaza), dehulled maize (samp) or grits (masembe for cooking porridge). Other cereals include rice and pasta but the latter is only consumed in a few urban areas. Root and tuber crops such as cassava, sweet potato and irish potato can be boiled and eaten with mabisi as a main meal. Mabisi is also consumed with both local and exotic fruits as well as different types of pumpkins. Furthermore, it is also consumed with baked products, cooked legumes and used during cooking of dishes such as meat, fish and vegetables. The various types foods that are consumed with mabisi are shown in table 3.

Table 3: Foods consumed together with mabisi

Product category	Туре		
Cereals	Maize porridge from meal or grits (chelee, Illya)		
	Sorghum/millet porridge (chelee)		
	Boiled immature sorghum grains called 'mututu' (muselu)		
	Boiled whole maize grain (titili, dwobo, chibobole, magwaza)		
	Dehulled maize (samp, musohya)		
	Boiled fresh maize cob		
	Roasted maize grains called 'chiwaya'		
	Rice		
	Pasta		
	Fermented cereal drink called 'chibwantu'		
	Opaque beer (sibamu)		
Fruits	Pawpaw, boiled unripe mango, avocado, baobab powder (chivalavati,		
	mulondo), tamarind (mpalwe), masuku (chimvwe, chilimbu), banana, ripe		
	mango		
Pumpkins	Yellow & green pumpkins		
	Green pumpkin with boiled fresh maize (chidyobo)		
Baked confectionery	Bread & buns (chikandi)		
	Scones		
Tubers	Boiled cassava, sweet potatoes, & irish potatoes		
Legumes	Beans		
	Beans with rice		

	Roasted groundnuts called 'musuka'
Cooked side dishes	Beef
	Fish (tilapia, tigerfish)
	Vegetables

^{*}Noted the local name of the product eaten with mabisi is indicated in brackets

4. Discussion and Conclusion

This study shows that there are at least seven different methods of producing mabisi in Zambia. This complements the study by Schoustra et al. (2013), who only reported on one prevailing production method, which we have now coined as tonga type mabisi. This tonga type is the most popular amongst all ethnic groups and found throughout the country which suggests that it is acceptable for a broad range of consumers. The production process of the thick tonga type shows that it only differs from the tonga type by the step of whey removal which in turn produces thicker product and suggests that the two products are quite similar in characteristics. The creamy type has a skimming step in addition to whey removal and generally produces a thick creamy product. The latter production method has some similarities with amasi of Zimbabwe which is also produced by a method that involves whey removal and addition of fresh cream to the product producing a thick product, (Mutukumira, 1995).

The cooked type involves a heating and cooling step before fermentation and was the least practiced. However, it was widely practiced in Mkushi district of Central province among the Lalas who reported that they learnt the technique of mabisi making from the Tongas that migrated there from the early 1990s though the latter did not heat their raw milk but made the tonga and backslopping types instead. This practice can be attributed to the public health messages from the Ministry of Health that advocates boiling raw milk before consumption as a way of preventing foodborne infections from raw milk consumption. This practice was also observed in Monze and Sinazongwe districts but to a much lesser extent. A similar product called "mursik" from Kenya has been reported by Nduko et al. (2017) although, the other one called "amabere amaruranu" involves both boiling and backslopping. The Illa type and backslopping type are similar as they both involve backslopping steps and several fermentation cycles though the former also has an additional agitation step which leads to the production of butter. This method produces a buttermilk-like product which might be similar to aewsso from Ethiopia (Gebreselassie et al., 2012), kivuguto of Rwanda (Karenzi et al., 2013) and nunu of Ghana, (Owusu-Kwarteng et al., 2010). The barotse type involves the repeated alternate removal of whey and the addition of raw milk which eventually produces a very thick and sour product which is sometimes referred to as "mafi". This name is also used to refer to a type of traditional fermented milk product from South Africa (Beukes et al., 2001; Fox, 1939). Further, the practice of continuously adding daily batches of raw milk to a container until it is full and removing the whey thereafter is reported for a product which is also called "mabisi" from Northern Namibia, (Heita & Cheikhyoussef, 2014; Misihairabgwi & Cheikhyoussef, 2017). This region is close to the Western province of Zambia where the barotse type is most popular. One explanation could be migration of tribes during the Mfecani wars in the time of King Shaka of the Zulu people of present day South Africa in the 1820s (Flint, 1976). Some displaced tribes settled in parts of Zimbabwe, Botswana, Namibia, Zambia, Malawi and Mozambique. In Zambia for example, the Makololo tribe crossed the Zambezi river and settled in present day Western province (Tlou, 1985) while the Ngoni went east and settled in Eastern province (Flint, 1976) but this production practice is not common there. A product called "omashikwa" from Namibia is reported (Bille et al., 2007; Misihairabqwi & Cheikhyoussef, 2017) to be made by fermenting raw milk with a root which can be similar to the other methods of coagulating milk reported in this study where roots and tree barks were used.

This study also suggests that migration of ethnic tribes can spread production practices (technology transfer) and consumption of certain foods to other regions. For example, the Tongas migrated to Central (Mkushi) and Muchinga (Mpika) provinces and most likely introduced the tonga type mabisi. However, some production practices can also evolve as a result of this as was observed with cooked type. There can also be barriers to adopting other production practices such as Illa and backslopping that were also practiced by the tongas which may be related to strong consumer preferences. This is an area that requires further investigation. Furthermore, our study also suggests that barotse type mabisi only spread to parts of Southern and Central province that are proximal to Western province which may suggest that the Lozis migrated less or adapted quickly to the tonga type when they did. The study also points out that the Lalas and Bembas (from the Northern parts) were more receptive to mabisi than the Chewas, Nsenga, Senga (from Eastern Province). However, a comprehensive study needs to be undertaken to ascertain these dynamics.

The most important mabisi production parameters observed were the type of containers, fermentation time and temperature, backslopping, agitation, removal of whey, addition of raw milk, heating and cooling, and washing method. All these have a bearing on the quality of the final product which need

further investigation. The use of calabashes and earthen pots for fermentation of milk have been reported in other studies (Beukes et al., 2001; Bryant, 1967; Feresu & Muzondo, 1989; Nduko et al., 2017) but an increased use of plastic and metal containers has been observed in this study largely due to their robustness and availability though their effects on the quality of final product are not known. Fermentation times ranging between 1 and 2 days have been reported in some traditional fermented dairy products (Mutukumira, 1995; Schoustra et al., 2013). This study shows that fermentation time is a function of temperature as clearly shown with increasing fermentation times by 1 to 2 days during the cold season. The effect of fermentation time and temperature on the quality of mabisi is largely unknown.

Mabisi is produced through a spontaneous fermentation process which involves microbes from the raw milk, containers and immediate environment. These microbes repeatedly produce mabisi in different locations using a variety of production methods whose microbial profiles are essentially unknown. In case of backslopping, there is a transfer of the microorganisms involved from one batch to another and this has been reported in different fermented products, (Erkus et al., 2013; Smid et al., 2014). However, the optimal transfer ratio for backslopping in mabisi production and its effect on product quality is not known. The removal of whey reduces the liquid fraction in the product and leads to the production of highly viscous product such as the thick tonga and barotse mabisi types. The whey contains lactose which is the energy source for the microbes and may influence the microbial composition and quality of the product. This however requires a comprehensive investigation to determine the type of bacteria present which can later be used to develop starter cultures for industrial mabisi production. Food safety is of paramount importance especially for a product that is produced by spontaneous fermentation of raw milk which in some cases is produced under poor hygiene conditions. Therefore, it is imperative that the safety of mabisi needs to be assessed.

In conclusion, seven different methods of producing mabisi were found throughout Zambia. The main process parameters were found to be fermentation time and temperature, type of containers, presence or absence of backslopping, agitation, heating and cooling, removal of whey and addition of raw milk, and washing method. Ethnicity, culture and location have a bearing on the type of production method used, highlighting the effect of regional migration and adopting new foods and food production methods. Mabisi is quite versatile in terms of usage as it can be consumed with a wide variety of foods. However, further studies need to be conducted on microbial composition of the different types of mabisi, production process optimisation, starter culture development, product quality and safety, and consumer perception and preferences. This study shows diverse traditional technologies for fermented milk, which are similar with certain products from other parts of Africa and this underpins the importance of carrying out systematic research in product development and up-scaling production of these products. These products have the potential to reduce food and nutrition insecurity and improve livelihoods of local communities. With more research, mabisi has the potential grow in statute on the African continent and beyond to the level of cheese in the world.

References

- (MFL), M. o. F. L. (2018). Annual Report 2017 Retrieved from
- Beukes, E. M., Bester, B. H., & Mostert, J. F. (2001). The microbiology of South African traditional fermented milks. *International Journal of Food Microbiology*, *63*(3), 189-197. doi:10.1016/s0168-1605(00)00417-7
- Bille, P. G., Buys, E., & Taylor, J. R. N. (2007). The technology and properties of Omashikwa, a traditional fermented buttermilk produced by small-holder milk producers in Namibia. *International journal of food science & technology*, 42(5), 620-624. doi:10.1111/j.1365-2621.2006.01381.x
- Bogucki, P. I. (1984). CERAMIC SIEVES OF THE LINEAR POTTERY CULTURE AND THEIR ECONOMIC IMPLICATIONS. Oxford Journal of Archaeology, 3(1), 15-30. doi:10.1111/j.1468-0092.1984.tb00113.x
- Bryant, A. T. (1967). The Zulu People, As They Were Before The White Man Came. Book(2nd Edition).
- Erkus, O., de Jager, V. C. L., Spus, M., van Alén-Boerrigter, I. J., van Rijswijck, I. M. H., Hazelwood, L., . . . Smid, E. J. (2013). Multifactorial diversity sustains microbial community stability. *The Isme Journal, 7*, 2126. doi:10.1038/ismej.2013.108

https://www.nature.com/articles/ismej2013108#supplementary-information

- Feresu, S., & Muzondo, M. I. (1989). Factors affecting the development of two fermented milk products in Zimbabwe. *MIRCEN journal of applied microbiology and biotechnology, 5*(3), 349-355. doi:10.1007/bf01741766
- Fernández Ramírez, M. D., Nierop Groot, M. N., Smid, E. J., Hols, P., Kleerebezem, M., & Abee, T. (2018). Role of cell surface composition and lysis in static biofilm formation by Lactobacillus plantarum WCFS1. *International Journal of Food Microbiology, 271*, 15-23.

 doi:https://doi.org/10.1016/j.iifoodmicro.2018.02.013
- Flint, J. E. (1976). The Cambridge History of Africa, c. 1790-c. 1870 Book, 5, 319-350.
- Fox, F. W. (1939). SOME BANTU RECIPES FROM THE EASTERN CAPE PROVINCE. *Bantu Studies, 13*(1), 65-74. doi:10.1080/02561751.1939.9676091
- Gebreselassie, N., Abrahamsen, R. K., Beyene, F., & Narvhus, J. A. (2012). A survey on spontaneously fermented buttermilk in Northern Ethiopia. *African Journal of Food Science and Technology*, 3, 78-89.
- Heita, L. N., & Cheikhyoussef, A. (2014). Dominant Lactic Acid Bacteria and Their Antimicrobial Profile from Three Fermented Milk Products from Northern Namibia. *Journal of Biosciences and Medicines*, *Vol.02No.09*, 6. doi:10.4236/jbm.2014.29002
- Karenzi, E., Mashaku, A., Nshimiyimana, A. M., Munyanganizi, B., & Thonart, P. (2013). Kivuguto traditional fermented milk and the dairy industry in Rwanda. A review. *Biotechnologie Agronomie Societe Et Environnement*, 17(2), 383-391.
- Misihairabgwi, J., & Cheikhyoussef, A. (2017). Traditional fermented foods and beverages of Namibia. *Journal of Ethnic Foods*, 4(3), 145-153. doi: https://doi.org/10.1016/j.jef.2017.08.001
- Mpofu, A., Linnemann, A. R., Nout, M. J. R., Zwietering, M. H., & Smid, E. J. (2014). Mutandabota, a Food Product from Zimbabwe: Processing, Composition, and Socioeconomic Aspects. *Ecology of Food and Nutrition*, 53(1), 24-41. doi:10.1080/03670244.2013.767802
- Mumba C, P. G. S. a. J. C. v. d. (2013). Milk production potential, marketing and income opportunities in key traditional cattle keeping areas of Zambia. . *Livestock Research for Rural Development.*, *Volume 25, Article #73*.(4).
- Musika. (2017). A Review of the Status of Livestock Production & Stocking in Zambia Retrieved from Mutukumira, A. N. (1995). PROPERTIES OF AMASI, A NATURAL FERMENTED MILK PRODUCED BY SMALLHOLDER MILK PRODUCERS IN ZIMBABWE. Milchwissenschaft-Milk Science International, 50(4), 201-205
- Nduko, J., Matofari, J., Okoth Nandi, Z., & Barasa Sichangi, M. (2017). Spontaneously fermented kenyan milk products: A review of the current state and future perspectives (Vol. 11).
- Owusu-Kwarteng, F., Owusu-Kwarteng, J., Glover, R., & Tano-Debrah, K. (2010). *Microbiological characteristics of Ghanaian traditional fermented milk product, Nunu* (Vol. 8).
- Salque, M., Bogucki, P. I., Pyzel, J., Sobkowiak-Tabaka, I., Grygiel, R., Szmyt, M., & Evershed, R. P. (2013). Earliest evidence for cheese making in the sixth millennium bc in northern Europe. *Nature*, 493(7433), 522-525. doi:10.1038/nature11698
- Schoustra, S. E., Kasase, C., Toarta, C., Kassen, R., & Poulain, A. J. (2013). Microbial community structure of three traditional zambian fermented products: mabisi, chibwantu and munkoyo.
- Smid, E. J., Erkus, O., Spus, M., Wolkers-Rooijackers, J. C. M., Alexeeva, S. V., & Kleerebezem, M. (2014). Functional implications of the microbial community structure of undefined mesophilic starter cultures. *Microbial Cell Factories*, 13(suppl. 1). doi:urn:nbn:nl:ui:32-480095
- Tlou, T. (1985). A History of Ngamiland, 1750 to 1906: The Formation of an African State: Macmillan Botswana.

Annex: 1



Dear Respondent,

1.8

1.9

Was a translater used ?

to mabisi?

What activities are you involved in with respect



Questionnaire for Key Informants on the Different Methods of Processing Mabisi

I am, an enumerator for the mabisi processing survey. This survey aims at collecting indigenous knowledge on different ways of producing mabisi and the factors that influence its quality with a view of improving and optimizing its production at different scales for

in co	, ,	ch PhD research project under the University of Zambia ne Netherlands being carried out by Himoonga Bernard						
Questionnaire No								
1. (1. Questionnaire administration information							
N°	Questions	Answers	Code					
1.1	Name of enumerator							
1.2	Name of respondent							
1.3	Date of interview							
1.4	Time	Start : Finish :						
1.5	Location	Village Camp Block District Province						
1.6	Contact Number (Mobile phone)							
1.7	Main language used by respondent	 Lozi Tonga Nyanja Bemba Lunda Kaonde 						

7. Luvale 8. Other

1.

2. No

Yes

Trader

Processor Consumer

(specify).....

2. Socio- demographic information

N°	Questions	Answers	Code
2.1	Gender	1. Male	
		2. Female	
2.2	Location	Village	
		Camp	
		Block	
		District	
		Town	
		Province	
2.3	Ethnic group (Tribe)	1. Lozi	
		2. Tonga	
		3. Nyanja	
		4. Bemba	
		5. Lunda	
		6. Kaonde	
		7. Luvale	
		8. Other (specify)	
2.4	Marital status	1. Single	
	That the states	2. Married	
		3. Divorced	
		4. Widow/ widower	
2.5	Age in years	1. ≤18	
2.5	rige in years	2. 19-29	
		3. 30-39	
		4. 40-49	
		5. 50-59	
		6. 60+	
2.6	Education level	1. No education	
2.0	Eddedion level	2. Primary (Grade 7)	
		3. Secondary (O-Level or A-Level)	
		4. Vocational training	
		5. Tertiary (diploma or degree)	
		6. Other	
		(specify)	
2.7	Who is head of the household?	1. Father	
2.7	Wild is flead of the flousefiold:	2. Mother	
		3. Child	
		4. Grandmother	
		5. Grandfather	
		6. Aunt	
		7. Uncle	
		8. Other	
2.0	Cize of the Household	(specify)	
2.8	Size of the Household	2. 6-10	
		3. >10	
2.0	What kind of livests -1- de	4. Other (specify)	
2.9	What kind of livestock do you	1. Cattle (#)	
	rear?	2. Goats (#)	
		3. Sheep (#)	
		4. Poultry (#)	
	Mabisi processing methods	5. None	

3. Mabisi processing methods

N°	Questions	Answers	Code

3.1	Where do get your raw milk?	1. Own cows
	Timere de get year ran nimit	2. Buy from neighbours
		3. Buy from markets
		4. Other (specify)
3.2	Do you sieve the milk?	Yes
	,,,,,,,,,,,,,,,,,,,,,,,,,,,,,,,,,,,,,,,	No
3.3	If Yes, what material do you use	1. Cloth
	for sieving?	2. Plastic strainer
		3. Metal strainer
		4. Other
		(specify)
3.4	What containers do you use for	Plastic bucket
	mabisi making?	2. Plastic (2I)
	_	3. Metal pot
		4. Calabash (Nsuwa)
		5. Earthen pot (Nongo)
		6. Other (specify)
3.5	Where do you ferment/incubate	1. In the house
	your milk?	2. In the outside kitchen
		3. Outside in the sun
		4. Outside in the shed
		5. Other (specify)
3.6	How long do you ferment the	1. Half a day (12hrs)
	milk?	2. One day
		3. One & a half day
		4. Two days
		5. Three days
		6. Other
		(specify)
3.7	Is the fermentation period	1. Yes
	longer in the cold season?	2. No
3.8	If Yes, how much longer?	1. Half a day more
		2. One more day
		3. Two more days
		4. Three more days
		5. Other (specify)
3.9	How do you tell that mabisi is	1. It becomes thick
	ready for consumption?	2. Tastes sour
		3. Form whey fraction (water separates)
		4. Forms lumps
		5. Other (specify)
3.10	Do you remove whey (water)	1. Yes
	from mabisi?	2. No
		3. Sometimes
		4. Other (specify)
3.11	If Yes, do you add fresh raw	1. Yes
	milk to your mabisi afterwards?	2. No
3.12	If Yes, how much longer do you	1. Half a day
	ferment your mabisi?	2. One day
		3. One & a half days
		4. Two days
		5. Other (specify)
3.13	Do you remove whey again	1. Yes
	before consumption?	2. No
3.14	If Yes, how many times do	1. Once
	repeat this process before	2. Twice
	consumption?	3. Thrice
1		4. Other (specify)

3.15	Do you shake the mabisi	1.	Yes	
3.13	container during fermentation?	2.	No	
	container during remientation:		Once at the end of fermentation	
			Other (specify)	
3.16	If Yes, do you find butter	1.	Yes	
3.10	granules (fat lumps) in the	2.	No	
	mabisi?			
3.17	If Yes, what do use them for?	1.	Cooking relish	
		2.	Cooking porridge	
		3.	Eating with bread	
		4.	Use as body lotion	
			Other (specify)	
3.18	Do you wash your container	1.	Yes	
	after making mabisi?		No	
3.19	If Yes, what do you use to wash	1.	Cold water only	
	it?		Cold water with soap	
			Warm water only	
			Warm water with soap	
			Hot water only	
			Hot water with soap	
3.20	Do you use backslopping (put	7. 1.	Other (specify) Yes	
3.20	old mabisi in fresh milk to start	2.		
	the fermentation)?	۷.	NO	
3.21	If Yes, how long is the	1.	Half a day	
3.21	fermentation?	2.	One day	
		3.	One & a half days	
		_	Two days	
			Three days	
			Other (specify)	
3.22	Which container has longest		Plastic bucket	
	fermentation time?	2.	Plastic (2 litre)	
		3.	Metal pot	
			Calabash (Nsuwa)	
			Earthen pot (Nongo)	
			Other (specify)	
3.23	5 1		Fresh raw milk fermented in a regular container each time	
	you use frequently?	2.	Backslopping (mixing mabisi with fresh raw milk every time)	
		3.	Removing whey after fermentation and stirring	
		4.	Removing whey, adding fresh raw milk & fermenting more	
		5.	Shaking the container during fermentation and removing	
		6.	butter granules (fat lumps) Other (specify)	
3.24	What volumes of mabisi do you	1.	<2 litres	1
3.27	produce?	2.	2-5 litres	
	p. sauce.	3.	5-10 litres	
		4.	10-20 litres	
		5.	>20 litres	
		6.	Other (specify)	
3.25	Do you sell mabisi?	7.	Yes	1
	-	8.	No	
3.26	Who buys your mabisi?	9.	Traders	
		10.	Neighbours	
		11.	Other (specify)	<u> </u>

Annex: 2

Focus Group Discussion(FGD) Checklist of Questions

A. Socio-demographic information

- 1. Name
- 2. Sex
- 3. Age
- 4. Ethnicity (tribe)
- 5. Marital status
- 6. Education level
- 7. Household (size, position in the household)
- 8. Source of livelihood
- 9. Location province, district, block, camp, village
- 10. Number of cattle, goats & sheep owned
- 11. Language of interview
- 12. Contact details mobile phone number & email

B. Processing, product quality & storage

- 1. Do you produce Mabisi?
- 2. How long have you been producing?
- 3. Who taught you how to produce mabisi?
- 4. Is your current mabisi making process the same as your parents?
- 5. Do you produce mabisi throughout the year?
- 6. How much do you produce per day/week/month? (in litres)
- 7. Where do you produce from, at home? Elsewhere?
- 8. Where do you get the raw milk? Seasonal variation?
- 9. What type of raw milk do you use? Cow or goat's milk?
- 10. What are the steps in the processing?
- 11. What equipment is used? Types of containers?
- 12. Do you inoculate your raw milk?
- 13. Where do you incubate the product? (place)
- 14. How long does it take to produce mabisi?
- 15. Is the incubation period the same throughout the year?
- 16. Does the container affect incubation period?
- 17. How do you know that mabisi is ready?
- 18. Do you drain the whey?
- 19. Do you stir the mabisi when it is ready?
- 20. Do you shake it during production?
- 21. What are the critical steps/important steps during production? Bottlenecks where things may go wrong?
- 22. Is the product quality constant each time you produce?
- 23. What is good Mabisi? What do they do to control quality? Any grading #1? #2?
- 24. How many types of mabisi can you make?
- 25. How long can you keep the Mabisi (also considering distant markets)?
- 26. Where/how do you store your mabisi?
- 27. Does the processing fail sometimes?
- 28. How do you correct or avoid this from happening?
- 29. How did they start the first batch?
- 30. Do you exchange with other producers?
- 31. Are other producers competitors or colleagues?
- 32. Whose involved in the production of mabisi? Men or Women or Children?
- 33. Are there shared roles during the process?
- 34. How does the type of breeds of cows affect the quality of mabisi?
- 35. Does the type of management of cows (intensive/free) affect the quality of mabisi?

C. Consumers and Sales

- 1. Where/how do you sell?
- 2. Who buys the product?
- 3. What type of Packaging do you use?
- 4. What is the price per cup or 2 litre container?
- 5. How much do you sell per day?
- 6. What profit do you make? Big or small?
- 7. What do the consumers like about your Mabisi?
- 8. Do they prefer your mabisi or that of other producers?
- 9. What do the consumers use (eat/drink) mabisi for?
- 10. What time of the day is it consumed?
- 11. Do consumers come back and buy again?
- 12. What the frequency of buying or how good is consumer retention?
- 13. What quality criteria do the consumers look for?
- 14. Does your product face competition from commercial products?
- 15. What ambitions do you have for commercializing your production?
- 16. How can you increase your sales or access to other markets?